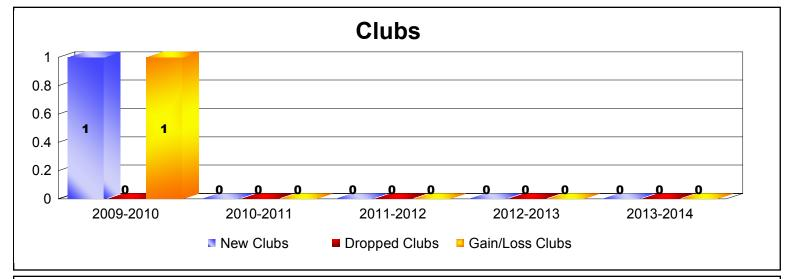
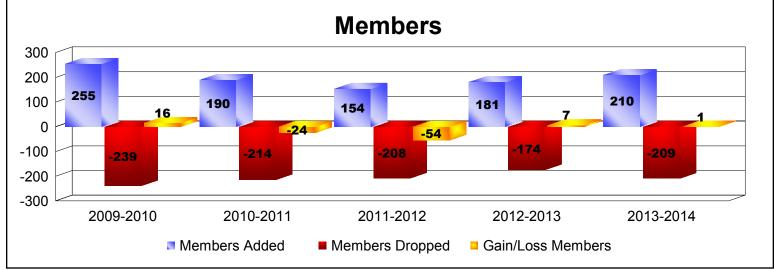
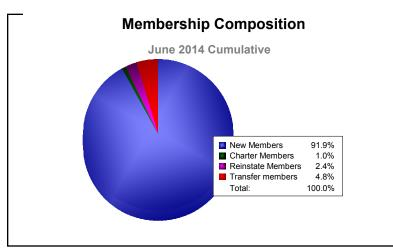
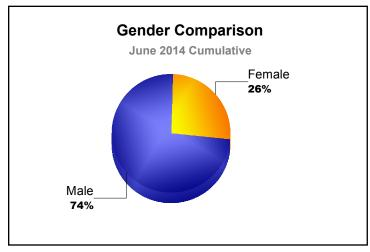
District 5M 2 As of June 2014 Cumulative

Year	New Clubs	Dropped Clubs	Gain/ Loss Clubs	New Members	Charter Members	Reinstate Members	Transfer Members	Total Member Added	Total Members Dropped	Gain/ Loss Members
2009-2010	1	0	1	213	25	3	14	255	-239	16
2010-2011	0	0	0	177	0	6	7	190	-214	-24
2011-2012	0	0	0	147	0	4	3	154	-208	-54
2012-2013	0	0	0	170	0	4	7	181	-174	7
2013-2014	0	0	0	193	2	5	10	210	-209	1
Average	0	0	0	180	5	4	8	198	-209	-11









MBR0065 Page 1 of 1 9/2/2014 12:28:21PM